

DATASHEET

230V_{AC} Infrared Obstruction Light 850nm

CEL-LI-IR-850-230-F - LED Aircraft Warning Light

Key features

- Based on LED technology
- Extremely reliable -long lifetime
- Suitable for off-shore use
- Very low power consumption
- 230 V_{AC} nominal operating voltage
- Stabilised light output
- Lightweight and small -low wind load factor
- Easy to install, several mounting sets available
- Two cable glands, easy to chain without external terminal boxes
- No RF-radiations
- Five (5) years warranty

Benefits

- Long maintenance intervals
- Low energy cost
- Supply power voltage variations do not affect to light output
- Very low total lifetime costs
- Low wind load

Optical characteristics

- Total Radiant Flux 440mW
- Wavelength Infrared 850nm
- Horizontal radiation pattern 360°
- Vertical radiation pattern 15°
- LED supply current stabilised by constant current generator
- Light output degradation less than 30% after 100.000 h of operation

Electrical characteristics

- Nominal operating voltage $230\,V_{AC}$
- Power consumption less than 4W
- Operating voltage range 210 to 260 V_{AC}
- Over-voltage protection

Mechanical characteristics

- Anodised, marine grade aluminium body and end parts
- AISI 316 acid proof steel screws
- Colourless (clear) glass cover
- Terminal box for 1,5-6 mm2 wires
- Degree of protection IP 65
- Operating temperature range -55°C to + 70°C
- Height 210mm, diameter 104mm, weight 1.1 kg
- Wind load with CEL-MS-EV60 mounting kit@ 200 km/h less than 40 N

Options

- Mounting kits
- Light unit with Photocell & Flasher: CEL-LI-IR850-230-PCFL

Order Code: CEL-LI-IR850-230-F

Made in EU

Page 1 of 6



CEL-LI-IR850-230-F LED infrared obstacle light



T: +44 (0)20 8540 1034 F: +44 (0)20 8543 3058 E: info@contarnex.com

Contarnex Europe Limited 252 Martin Way, Morden, Surrey SM4 4AW United Kingdom







CEL-LI-IR-850-230-F - LED Aircraft Warning Light

ELECTRICAL INSTALLATION INSTRUCTIONS

CEL-LI-IR850-230-F has two cable glands for easy chaining without external distribution boxes

CEL-LI-IR850-230-F is an obstacle light utilising LED technology. The cabling and installation principles are similar to those of conventional obstacle lights.

Connection can be protected with a 6A or 10A fuse or with a circuit breaker (C curve).

Installation specifications

- Cable gland: M25

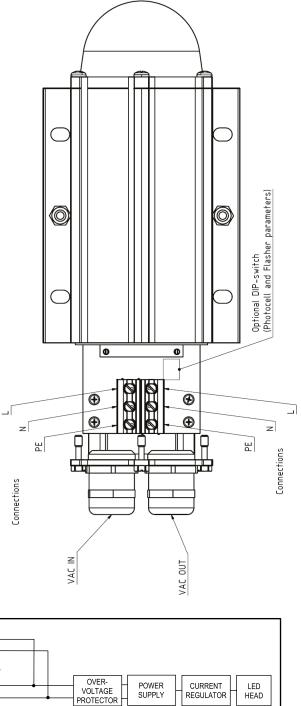
- Cable diameter: 11 to 17 mm - Wire diameter: max. 6 mm2

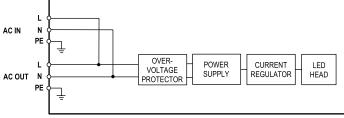
- Recommended cable: 3x1.5 mm² or 3x2.5 mm²

Options

- CGS-20: Smaller cable glands Set include 2 pcs M20 cable glands with M25-M20 adapters for 7-13 mm cables





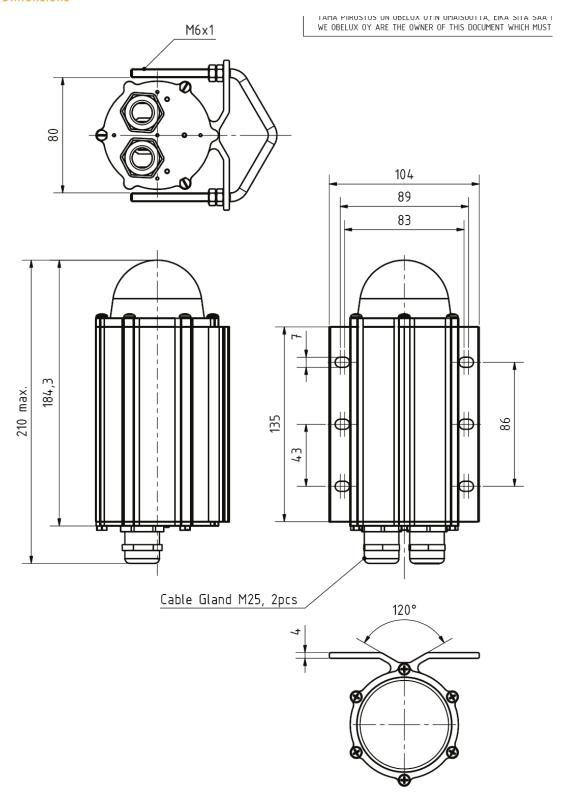


CEL-LI-IR850-230-F block diagram



CEL-LI-IR-850-230-F - LED Aircraft Warning Light

Mechanical Dimensions







CEL-LI-IR-850-230-F - LED Aircraft Warning Light

There are several types of mounting sets available as option:

CEL-MS-HVBO

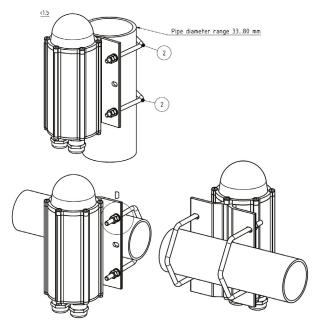
Mounting set for 33-80 mm vertical or horizontal pipe

Mounting set include:

- 2 pcs M6 U-bolt
- 8 pcs M6 hex nut
- 4 pcs 6/12 mm washer

All parts AISI 316 acid proof steel More detailed mechanical data: CEL-MS-HV80 datasheet

Order Code: CEL-MS-HV80



CEL-MS-EV60

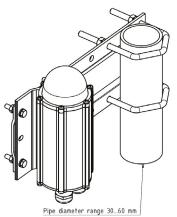
Mounting set with extension plate for 30-60 mm vertical pipe installation

Mounting set include:

- 2 pcs M8 U-bolt, 8 pcs M8 hex nut
- 4 pcs M6x30 bolt, 8 pcs M6 hex nut, 4 pcs 6/12 washer
- 1 pcs extension plate

Extension plate marine grade anodised aluminium, other parts AlSI316 acid proof steel More detailed mechanical data: CEL-MS-EV60 datasheet

Order Code: CEL-MS-EV60



CEL-MS-EV100:

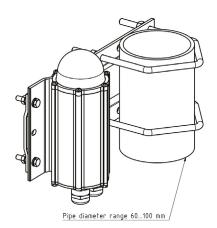
Mounting set with extension plate for 60-100 mm vertical pipe installation

Mounting set include:

- 2 pcs M8 U-bolt, 8 pcs M8 hex nut
- 4 pcs M6x30 bolt, 8 pcs M6 hex nut, 4 pcs 6/12 washer
- 1 pcs extension plate

Extension plate marine grade anodized aluminium, other parts AISI 316 acid proof steel
More detailed mechanical data: CEL-MS-EV100 datasheet

Order Code: CEL-MS-EV100







CEL-LI-IR-850-230-F - LED Aircraft Warning Light

CE L-MS-EV150:

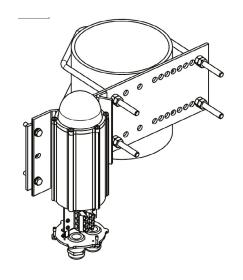
Mounting set with extension plate for 100-150 mm vertical pipe installation

Mounting set include:

- 2 pcs M8 U-bolt, 8 pcs M8 hex nut
- 4 pcs M6x30 bolt, 8 pcs M6 hex nut, 4 pcs 6/12 washer
- 1 pcs extension plate

Extension plate hot dipped galvanised steel, other parts AISI 316 acid proof steel More detailed mechanical data: CEL-MS-EV150 datasheet

Order Code: CEL-MS-EV150



CEL-MS-DV60:

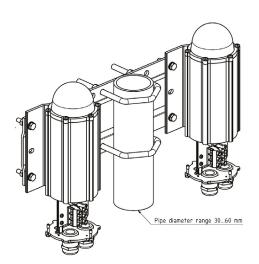
Double mounting set with extension plate for 30-60 mm vertical pipe installation

Mounting set include:

- 2 pcs M8 U-bolt, 8 pcs M8 hex nut
- 8 pcs M6x30 bolt, 16 pcs M6 hex nut, 8 pcs 6/12 washer
- 1 pcs extension plate

Extension plate marine grade anodised aluminium, other parts AISI 316 acid proof steel
More detailed mechanical data: CEL-MS-DV60 datasheet

Order Code: CEL-MS-DV60



CEL-MS-DV100:

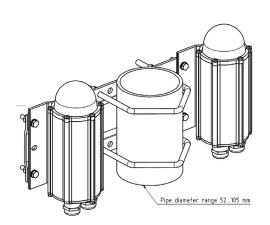
Double mounting set with extension plate for 60-100 mm vertical pipe installation

Mounting set include:

- 2 pcs M8 U-bolt, 8 pcs M8 hex nut
- 8 pcs M6x30 bolt, 16 pcs M6 hex nut, 8 pcs 6/12 washer
- 1 pcs extension plate

Extension plate marine grade anodised aluminium, other parts AISI 316 acid proof steel
More detailed mechanical data: CEL-MS-DV100 datasheet

Order Code: CEL-MS-DV100







CEL-LI-IR-850-230-F - LED Aircraft Warning Light

CEL-MS-RW

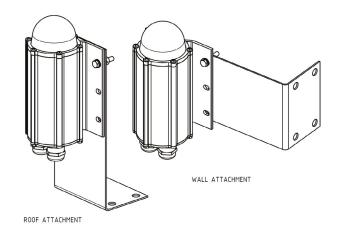
Mounting set for horizontal plate or wall installation

Mounting set include:

- 4 pcs M6x30 bolt, 8 pcs M6 hex nut, 4 pcs 6/12 washer
- 1 pcs L-shape 2 mm plate

All parts AISI 316 acid proof steel More detailed mechanical data: CEL-MS-RW datasheet

Order Code: CEL-MS-RW



CEL-MS-LV U

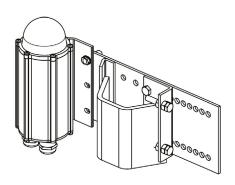
Mounting set for L and V -shape profiles

Mounting set include

- 1 set accessories for light unit fitting to plate
- 1 pcs extension plate with adjusting plate and accessories

Extension plate hot dip galvanised steel, other parts AISI 316 acid proof steel

More detailed mechanical data: CEL-MS-LVU datasheet
Order Code: CEL-MS-LVU (with galvanized extension plate)
CEL-MS-LVA (with AISI 316 extension plate)



CEL-MS-N18

Mounting set for 1" NPT at bottom

More detailed mechanical dimensions: CEL-MS-N1B dataheet

Order Code: CEL-MS-N1B

